

Coimisiún na Scrúduithe Stáit State Examinations Commission

LEAVING CERTIFICATE EXAMINATION 2004

M50

WRITE.	VOUR	EXAMINA	TION NUMBER	HERE
	IOUN	TYA A WILLIA		



MUSIC – HIGHER LEVEL COMPOSING (100 marks) THURSDAY 24 JUNE – AFTERNOON, 2.00 to 3.30

STAMPA AN IONAID
(Centre Stamp)

DON SCRÚDAITHEOIR

Móriomlán na Marcanna

CEIST	MARC
1	
2	
3	
4	
5	
6	
MÓRIOMLÁN	

GRÁD

INSTRUCTIONS TO CANDIDATES

		Write your	examination	number, as	required,	in the	box al	bove
--	--	------------	-------------	------------	-----------	--------	--------	------

Answer the questions in the spaces provided in this question-answer book.

You may use the spaces in the middle and at the end of the question-answer book for rough work.

Total of end of page totals
 Aggregate total of all disallowed question(s)
 Total mark awarded (1 minus 2)

-	
-	


Answer TWO questions – ONE from Section A (Melody Composition) and ONE from Section B (Harmony)

SECTION A – MELODY COMPOSITION (40 marks)

Answer ONE QUESTION ONLY in this section: Q1 or Q2 or Q3

Q1 CONTINUATION OF A GIVEN OPENING

- Continue the opening below to make a 16-bar melody.
- Include a modulation to the dominant at a suitable point.
- Add appropriate performing directions (phrasing and dynamics) to the melody.
- Choose a suitable instrument for your melody from the following list:




(40)

Q2 SETTING MUSIC TO A GIVEN TEXT

Here is an excerpt from Lullaby by Thomas Dekker.

Golden slumbers kiss your eyes, Smiles awake you when you rise, Sleep pretty wantons do not cry, And I will sing a lullaby.

- The opening line has been set to music below.
- Set the remaining words to make a melody of 16 bars. (You may exceed this number of bars, and include a modulation, if you wish.)
- Add appropriate performing directions (phrasing and dynamics).



Q3 COMPOSING TO A GIVEN DANCE RHYTHM OR METRE OR FORM

The opening phrase of a minuet is given below.

- Continue the given opening to make a 16-bar melody.
- Use the form AA¹ BA².
- Add appropriate performing directions (phrasing and dynamics).
- Choose a suitable instrument for your melody from the following list: violin treble recorder flute trumpet horn **Andante**

(40)

SECTION B – HARMONY (60 marks)


Answer ONE QUESTION ONLY in this section: Q4 or Q5 or Q6

Q4 COMPOSING MELODY AND BASS NOTES FROM A SET OF CHORDS


PREPARATORY WORK


• Plot the chords available in the key of A minor, either in the chord bank grid or on the stave below.


Notes of chord	E C A	F D B	G# E C				D B G#
Chord symbol	Am	Bdim	Caug				G#dim
Roman numeral	i	ii	III	iv	V	VI	vii



- Study the following piece of music.
- Using the chords indicated, compose melody and bass notes to complete the piece in the given style.








Am	Dm/F	E	F	Dm	E7	Am
<i>\</i> ♥						
(6):						

Q5 COMPOSING BASS NOTES AND CHORD INDICATIONS TO A GIVEN TUNE

PREPARATORY WORK

• Plot the chords available in the key of C minor, either in the chord bank grid or on the stave below.

Notes of chord	G E C	A F D	B G E				F D B
Chord symbol	Cm	Ddim	Ebaug				Bdim
Roman numeral	i	ii	III	iv	V	VI	vii



Study the following song and insert suitable bass notes and chord indications in the style of the given opening.

- Do not repeat the same chord in the same position in adjacent boxes.
- You may use chord symbols or Roman numerals, but not both.
- If you choose Roman numerals, use *lower case* for *minor* chords.




${\bf Q6\,ADDING\,A\,COUNTERMELODY\,OR\,DESCANT\,AND\,CHORDAL\,SUPPORT\,TO\,A\,GIVEN\,TUNE}$

PREPARATORY WORK

• Plot the chords available in the key of F major, either in the chord bank grid or on the stave below.

Notes of	C A		E C				B♭ G
chord	F		A				Е
Chord symbol	F		Am				Edim
Roman numeral	I	ii	iii	IV	V	vi	vii



·	

- Study the following piece of music.
- Insert suitable chord indications in the boxes provided and continue the descant part in the given style to complete the piece.
- You may use either chord symbols or Roman numerals but not both.
- If you choose Roman numerals, use *lower case* for *minor* chords.
- Do not repeat the same chord in the same position in adjacent boxes.



-	

