

# Coimisiún na Scrúduithe Stáit

**State Examinations Commission** 

# LEAVING CERTIFICATE EXAMINATION, 2010

	MUSIC – HIG COMPOSING THURSDAY 24 JUNE –		3.15–4.45	
	STAMPA AN IONAID (Centre Stamp)	<b>D</b> Móriomlán na marcanna	ON SCRÚ	Ú <b>DAITH</b> I
			CEIST	MARC
			1	
			2	
INCT	RUCTIONS TO CANDIDAT	FC	3 4	
11/01/	RUCTIONS TO CAMDIDAT	<b>L</b> S	5	
Write your exa	mination number, as required, in the box ab	bove.	6	
_			IOM	
Answer the qu	estions in the spaces provided in this questi	on-answer book.	GRÁD	
You may use the	ne spaces in the middle and at the end of the work.	e question-answer		

3. Total mark awarded (1 minus 2)


# Answer TWO questions – ONE from Section A (Melody Composition) and ONE from Section B (Harmony)

#### **SECTION A – MELODY COMPOSITION (40 marks)**

Answer ONE QUESTION ONLY in this section: Q1 or Q2 or Q3

#### Q.1 CONTINUATION OF A GIVEN OPENING

- Continue the opening below to make a 16-bar melody.
- Add appropriate performing directions (phrasing and dynamics) to the melody.


• Choose a suitable instrument for your melody from the following list:						
	flute	clarinet	violin violin	descant red	corder	
Mod	lerato	# # # # # # # # # # # # # # # # # # # #		<b>*</b>		


#### Q.2 SETTING MUSIC TO A GIVEN TEXT

Here is an extract from Lucy's Song by Charles Dickens.

How beautiful at eventide To see the twilight shadows pale, Steal o'er the landscape, far and wide, O'er stream and meadow, mound and dale.

- The opening line has been set to music below.
- Set the remaining words to make a melody of 16 bars. (You may exceed this number of bars, and include a modulation, if you wish.)
- Add appropriate performing directions (phrasing and dynamics) to the melody.



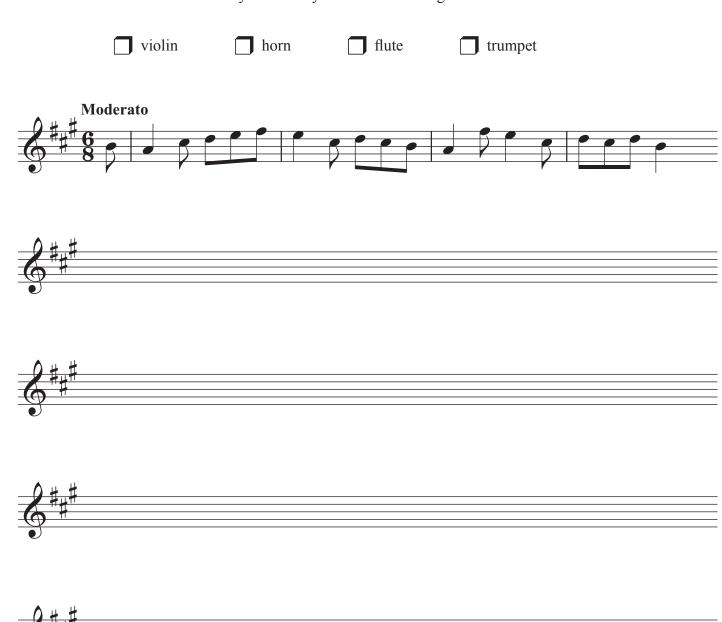




#### Q.3 COMPOSING TO A GIVEN DANCE RHYTHM OR METRE OR FORM

The opening phrase of a gigue is given below.

- Continue the given opening to make a 16-bar melody.
- Use the form AA¹BB¹.
- Include a modulation to the dominant at a suitable point.
- Add appropriate performing directions (phrasing and dynamics) to the melody.
- Choose a suitable instrument for your melody from the following list:



# **SECTION B – HARMONY (60 marks)**


Answer ONE QUESTION ONLY in this section: Q4 or Q5 or Q6

# Q.4 COMPOSING MELODY AND BASS NOTES FROM A SET OF CHORDS

#### PREPARATORY WORK

• Plot the chords available in the key of D major, either in the chord bank grid or on the stave below.


Notes of chord	A F <sup>#</sup> D		C# A F#				G E C#
Chord symbol	D		F#m				C#dim
Roman numeral	I	ii	iii	IV	V	vi	vii



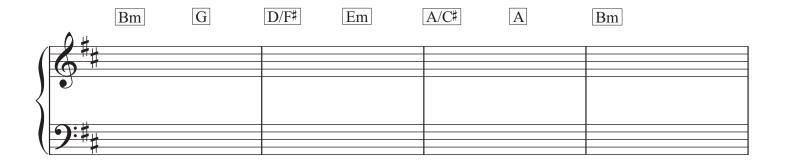
#### **ROUGH WORK**

B BQ MEL

- Study the piece of music below.
- Using the chords indicated, compose melody and bass notes to complete the piece in the given style.








	D	G/B	Em	A	A7	D
( ) #.	+					
	<del>†</del>					
$\langle   $						
1 0.#						
	+					

# Q.5 COMPOSING BASS NOTES AND CHORD INDICATIONS TO A GIVEN TUNE

# PREPARATORY WORK

• Plot the chords available in the key of Ab major, either in the chord bank grid or on the stave below.

Notes of chord	Eb C Ab		G E♭ C				D♭ B♭ G
Chord symbol	Αþ		Cm				Gdim
Roman numeral	I	ii	iii	IV	V	vi	vii



 <u> </u>

С	
CH Q	
В	
BQ	

- Study the piece of music below.
- Insert suitable bass notes and chord indications in the style of the given opening.
- Do not repeat the same chord in the same position in adjacent boxes.
- You may use chord symbols or Roman numerals, but not both.




# Q.6 ADDING A COUNTERMELODY OR DESCANT AND CHORDAL SUPPORT TO A GIVEN TUNE

# PREPARATORY WORK

• Plot the chords available in the key of D major, either in the chord bank grid or on the stave below.

Notes of chord	A F <sup>#</sup> D		C# A F#				G E C#
Chord symbol	D		F#m				C#dim
Roman numeral	I	ii	iii	IV	V	vi	vii



·	

СН	
CAD	
DESC	

- Study the piece of music below.
- Insert suitable chord indications in the boxes provided and continue the descant part in the given style to complete the piece.
- You may use either chord symbols or Roman numerals, but not both.
- Do not repeat the same chord in the same position in adjacent boxes.



-

-	
-	
-	
-	

-

